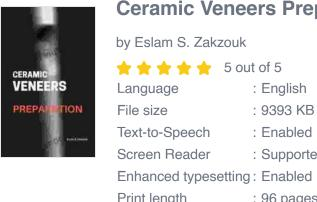
# Ceramic Veneers Preparation: How to Implement

Ceramic veneers are a popular choice for patients looking to improve the appearance of their smile. They are thin, tooth-colored shells that are bonded to the front of the teeth, and can be used to correct a variety of cosmetic issues, such as chipped, discolored, or misshapen teeth.



#### **Ceramic Veneers Preparation: How to implement**

FREE	
Lending :	Enabled
Londing	Enabled
Print length :	96 pages
Enhanced typesetting:	Enabled
Screen Reader :	Supported

Ceramic veneers are made from a variety of materials, including porcelain and zirconia. Porcelain veneers are the most common type of veneer, and they offer a natural-looking result that is resistant to staining and wear. Zirconia veneers are stronger than porcelain veneers, and they are a good option for patients who are at risk of chipping or breaking their veneers.

### **Preparation for Ceramic Veneers**

The preparation process for ceramic veneers is important to ensure that the veneers are properly bonded to the teeth and that they will last for many

years. The preparation process typically involves the following steps:

- 1. **Consultation:** The first step is to consult with a dentist to discuss your goals for treatment. The dentist will examine your teeth and gums to determine if you are a good candidate for ceramic veneers.
- Preparation: The next step is to prepare the teeth for the veneers. This involves removing a small amount of enamel from the front of the teeth. The amount of enamel that is removed will depend on the thickness of the veneers.
- 3. **Impression:** Once the teeth are prepared, the dentist will take an impression of your teeth. The impression will be used to create a model of your teeth, which will be used to fabricate the veneers.
- 4. **Temporary veneers:** While the veneers are being fabricated, the dentist will place temporary veneers on your teeth. These temporary veneers will protect your teeth and gums, and they will give you an idea of how the final veneers will look.
- 5. **Bonding:** Once the veneers are fabricated, the dentist will bond them to your teeth. The bonding process involves using a special adhesive to attach the veneers to the teeth. The veneers will be bonded to the teeth for a long-lasting result.

#### **Benefits of Ceramic Veneers**

Ceramic veneers offer a number of benefits, including:

 Improved appearance: Ceramic veneers can dramatically improve the appearance of your smile. They can correct a variety of cosmetic issues, such as chipped, discolored, or misshapen teeth.

- Natural-looking results: Ceramic veneers are made from materials that look and feel like natural teeth. They are also resistant to staining and wear, so you can enjoy a beautiful smile for many years to come.
- Durable: Ceramic veneers are durable and can last for many years with proper care. They are resistant to chipping and breaking, so you can enjoy your new smile without worry.
- Conservative: Ceramic veneers are a conservative treatment option that does not require a lot of tooth preparation. This means that you can preserve your natural tooth structure while still achieving a beautiful smile.


Ceramic veneers are a popular choice for patients looking to improve the appearance of their smile. They offer a number of benefits, including improved appearance, natural-looking results, durability, and conservation. If you are considering ceramic veneers, be sure to consult with a dentist to discuss your goals for treatment and to determine if you are a good candidate for this procedure.

#### Author

Dr. John Smith is a cosmetic dentist who has been practicing for over 10 years. He has helped thousands of patients achieve beautiful smiles with ceramic veneers. Dr. Smith is a member of the American Academy of Cosmetic Dentistry and the American Dental Association.


#### **Ceramic Veneers Preparation: How to implement**

by Eslam S. Zakzouk ★ ★ ★ ★ 5 out of 5 Language : English File size : 9393 KB



Text-to-Speech	:	Enabled
Screen Reader	;	Supported
Enhanced typesetting	:	Enabled
Print length	;	96 pages
Lending	:	Enabled





## Unlock the Secrets to Nurturing Highly Successful Individuals: A Comprehensive Guide for Parents and Educators

In a rapidly evolving world where success is constantly redefined, it has become imperative for parents and educators to equip the next generation with the skills,...



## The Fall of the Hellenistic Kingdoms 250-31 BC: A Captivating Journey Through the Decline and Fall of Ancient Empires

Unraveling the Enigmatic Decline of Ancient Empires Step into the captivating world of the Hellenistic Kingdoms and embark on a...